PERFORMANCE TESTING



PHOTO BY THOMAS A. DEMAURO

PROJECT PURE PONCHO

Do 9.1:1 engines need high-octane fuel to make power?

BY RAY T. BOHACZ PHOTOGRAPHY BY THE AUTHOR

Project Pure Poncho fully broken-in and its power documented (491.8 hp/551 lb-ft), it was now time to begin our research and development work.

As a review to those who may not have followed the build-up, our test engine is a 467ci mill with ported 6X cylinder heads, a hydraulic roller camshaft, and a street-friendly 9.1:1 compression ratio. It was built by RaceKrafters Automotive Machine with components supplied by Summit Racing and Butler Performance. Its purpose is to test parts and combinations, along with engine theory so that when the time comes to

modify your engine, real, hard data has been established.

Over time, the gamut of testing will be quite broad, so HPP felt the best place to start would be to determine the engine's octane tolerance in its current form. There has been much written and discussed on all levels about the octane requirements of a Pontiac engine. Some is rooted in truth, while some is simply opinion. We will test for octane appetite using a quasi-scientific method.

OCTANE DEMAND

The Sept. '11 issue of HPP features an in-depth primer about gasoline ("Give It the Gas") so it's a good idea to reference that before fully digesting our octane

testing. It can be found at highperformancepontiac.com.


Octane by definition is not complex-it's simply the fuel's ability to withstand pressure and heat without reverting to auto ignition. The fuel needs to wait for the arcing of the spark plug to begin its burn and expansion across the bore. When this doesn't occur and the fuel ignites independently of a spark, it's referred to as abnormal combustion. When fuel waits for the arcing of the plug electrode, it's called normal combustion.

Depending on the piston's location when the auto ignition occurs, the abnormal event can be identified as pre- or post-ignition. As lay people, we refer to

TECH TYPE PERFORMANCE TESTING

it as ping, knock, or detonation. In every instance, it's detrimental to the engine, emissions output, and power. Any Pontiac that experiences abnormal combustion is not giving its all, and depending on the severity and timing of the rogue flame, may actually be self-destructing. Applying octane's definition, any-

thing that raises the pressure or heat in the cylinder will test the fuel's ability to not ignite until electrically induced. There are many factors that promote



Both the oxygen and ethanol content were almost identical in the both fuels (see chart on page TK), but the specific gravity varied with the 88-octane being heavier. This is due to the chemical components that are used to produce each fuel. For this reason, we needed to alter the carburetor calibration to obtain the best power, since the weight of the gasoline will impact performance and function.

BEST DYNO PULLS

	D FUEL		
RPM	TQ	HP	BSFC
3,300	545.3	342.6	0.37
3,400	548.7	355.2	0.36
3,500	551.0	367.2	0.37
3,600	551.0	377.7	0.37
3,700	550.1	387.5	0.38
3,800	549.2	397.3	0.37
3,900	543.7	403.7	0.37
4,000	544.0	414.3	0.37
4,100	547.0	427.0	0.36
4,200	546.4	437.0	0.36
4,300	545.0	446.2	0.36
4,400	543.9	455.6	0.36
4,500	537.2	460.3	0.37
4,600	535.1	468.6	0.37
4,700	531.1	475.3	0.38
4,800	526.0	480.7	0.39
4,900	519.8	485.0	0.39
5,000	508.6	484.2	0.40
5,100	503.1	488.6	0.41
5,200	491.7	486.8	0.41
5,300	482.0	486.4	0.42

94-OCTANE ROCKETT BRAND FUEL				
RPM	TQ	HP	BSFC	
REM	I Q	ПГ	DSFC	
3,300	547.5	344.0	0.39	
3,400	551.8	357.2	0.38	
3,500	553.4	368.8	0.39	
3,600	554.2	379.8	0.38	
3,700	551.4	388.5	0.39	
3,800	552.2	399.5	0.40	
3,900	552.6	410.3	0.40	
4,000	551.7	420.2	0.39	
4,100	551.0	430.1	0.38	
4,200	546.5	437.0	0.40	
4,300	548.3	448.9	0.39	
4,400	546.1	457.5	0.39	
4,500	543.3	465.5	0.40	
4,600	538.6	471.8	0.41	
4,700	534.8	478.6	0.42	
4,800	527.8	482.4	0.41	
4,900	521.1	486.1	0.41	
5,000	513.	489.1	0.42	
5,100	500.2	485.7	0.44	
5,200	493.2	488.3	0.45	
5,300	480.9	485.3	0.46	

100-OCTANE ROCKETT BRAND FUEL

BRAND FUEL				
RPM	TQ	HP	BSFC	
3,300	544.2	341.9	0.39	
3,400	548.7	355.2	0.39	
3,500	552.0	367.9	0.39	
3,600	550.8	377.5	0.40	
3,700	550.7	387.9	0.40	
3,800	548.0	396.5	0.40	
3,900	549.0	407.7	0.39	
4,000	549.0	418.1	0.39	
4,100	546.9	426.9	0.39	
4,200	550.8	440.5	0.38	
4,300	549.0	449.5	0.38	
4,400	546.4	457.8	0.38	
4,500	543.4	465.6	0.39	
4,600	541.2	474.0	0.39	
4,700	534.9	478.7	0.40	
4,800	530.4	484.8	0.41	
4,900	525.3	490.1	0.42	
5,000	516.6	491.8	0.41	
5,100	507.4	492.7	0.41	
5,200	498.0	493.0	0.44	
5,300	488.3	492.7	0.46	
#73/#73 jets, 34 degrees timing				

abnormal combustion, with a dominant one being the compression ratio. It is all too easy for any enthusiast to demonize the compression ratio as the only reason for abnormal combustion, but in reality, an engine is a synergistic approach that is the melding of many different events and design factors. To deem the compression ratio as the only reason for abnormal combustion would be as wrong as to identify a singular cause for a human disease. The end result may be the same, but the impetus for it can often be different.

Out of respect to those who want to tell me I am wrong about compression ratio and its impact on the combustion event, please keep in mind that *HPP* is not talking about extremes. Without a doubt, street gas will not support a 14:1 compression ratio—that is not what is being stated. We want to know if an iron-head street/strip Pontiac should be built with 9:1, 8.0:1, or a 10.0:1 compresHow great is it to be able to brag that your engine can run on regular and still make just shy of 500 hp? That is why we love Pontiacs.

#79/#79 jets, 32-degrees timing. The lower specific gravity is the reason why this fuel wanted more jet than the others.

sion ratio? These are all values that are often mentioned during bench racing sessions. To many, our engine at 9.1:1 is at the threshold of what they call streetable on pump gas. We'll see.

It needs to be understood that the best running engines enjoy a compression ratio that is high enough to promote good thermal efficiency and throttle response, and be the most powerful without experiencing abnormal combustion. If you lower the compression ratio too much because you believe it's needed to run on pump gas, then you may very well be giving away the attributes that a higher ratio delivers. If the compression ratio is too high then the Pontiac may not run on pump gas and is no longer really a street car. For this reason, we felt it would be of benefit to the entire community to find the sweet spot on the compression-ratio bell curve using our Mule as the testbed.

Let's define the term *pump gas*. It's street-legal gasoine that can be purchased by the public. Would any of you think of filling the tank of a nearly 500hp street Pontiac with 88-octane regular? Well, we didn't fill the tank, but we did pour it into the fuel cell that fed our Mule on the dyno. For a hint of things to come—there are no burnt pistons. More on that later.

TECH TYPE PERFORMANCE TESTING



The Rockett Brand 100 octane is considered a race fuel that is street legal. For this reason, the full specifications are supplied. Note that it had no ethanol and the oxygen content was much lower but the fuel is heavier. The RON is 106 while the MON is 96, which would put the AKI at around 101 octane–an excellent fuel for race day with a street/strip Pontiac.

We planned to run regular, premium, and 100-octane street gasoline. We saw no value in mid-grade since we book-ended the octane of that fuel with regular and premium. We would dyno the engine with each fuel and make whatever necessary tuning changes required to optimize the combination, as was done with the 92-octane last issue. The same protocol that was established during the initial testing of confirming the results and tuning changes in each direction would be followed.

There was one problem that first needed to be solved. *HPP* required a source of fuel other than the local filling station. We needed the actual octane of each gasoline and its quality confirmed. This would not have been possible by going to a local gas station—the octane can be skewed from the pump value since by law that is the minimum octane the consumer is purchasing. So we turned to Rockett Brand Racing Fuel, the supplier of the gasoline for the two articles that ran in the Sept. '11 issue.

Rockett Brand Racing Fuel is a quality producer of race and street gasoline. The company offers a full line of products to the consumer, and its website offers



3

Kinsler offers a very complete fuel test kit to measure the weight of the fuel. It is a good tool for the serious racer.

a wealth of technical information that would be of value to any Pontiac driver. The staff at Rockett Brand Racing Fuel was willing to supply three different grades of gasoline and test them in their laboratory before shipment to RaceKrafters. They confirmed the octane and chemical composition for each blend, and supplied us with 88-, 94-, and 100-octane fuel. With the quality and octane of the fuel confirmed, we were able to move forward with our testing with full confidence that





The weight of the fuel is corrected to a standard of 60 degrees F.




Though Rockett Brand Racing Fuel supplied specific gravity for each fuel, we confirmed the specification using a hydrometer.

our data wouldn't be corrupted.

There are a few caveats that need to be supplied, along with a brief review of some terms. Our Mule is a fresh engine; accordingly it doesn't suffer from carbon in the cylinders or on the piston



Bob Wise loads the dyno fuel cell with fresh Rockett Brand Racing Fuel. It's a process that would be repeated often throughout the day. Each time the fuel was changed, the system was purged to ensure that there was no residual fuel from the previous test remaining.



Craig manned the dyno controls for each pull. With the Depac data system and controls the testing was uniform to guarantee accurate results.

crowns, corrosion in the cooling system or oil leaking past the valve guide seals or piston rings. It was breathing intake air at the carburetor inlet of around 75 degrees. All of these factors worked to the benefit of minimizing the octane

HPP ENGINE BUILDUP WORKSHEET

Rou/Slioke Tall			
BOTTOM END Block: Preparation: B	Co line-l	ooked, magged ooked, magged ooned, decks s honed with to	ock '75 455 , line-bored, quared with
Deck height: Crank: Preparation:		Butler/E	. 10.205-in agle forged ed, polished
Rods: Preparation:	Eagle	forged H-bea d to proper siz	D-in, SFI 18.1 m, 6.800-in e, balanced,
Rods: Preparation: Bearings: Preparation: CI Pistons: Butler Preparation: Method used to Rings: Preparation: Rod bolts and h Balancing specs	big er ean, check fo r/Ross forged Ross, 0.99 retain pins in second: thre	vite, plain she r proper cleara flat-top with v . Pin fit, check 	proper size ell, tri-metal ance in rods valve reliefs size, clean 010-in below 0.155-in wall Spiro Locks top; ductile s, 1/se, 3/sein
Preparation: Rod bolts and h Balancing specs	ead bolts:	F	ile-fit, clean ARP Internal
OILING SYSTE Windage tray: Crank scraper:. Oil pan:	M Canton	Ca Ca Racing Road	anton in pan anton in pan Race Series
Oil pump:	Me	elling M54DS h	nigh-volume
HEADS Casting number Combustion cha Maximum flow a Lift .100 .200 .300 .400 .500 .600 Compression ra	: mber volume t 28 inches o Int. Flow CFM 66 133 191	f pressure Exh. I 55 106 149	6X 96.2ccs Flow CFM
.500	224 236	170 182	
.500 .600 Compression ra	224 236 250 tio:	170 182 186	9.1:1
.500 .600 Compression ra Valves: Angles used in v	224 236 250 tio:	170 182 186 Manley SS Intake-45,	9.1:1 2.11/1.77-in 60, 75, and
Valves: Angles used in v	alve job: 82-de	Manley SS Intake-45, g. 82 is band l	2.11/1.77-in 60, 75, and
Valves: Angles used in v Retainers:	/alve job: 82-de 75-deg., exha Comp Ca	Manley SS Intake-45, g, 82 is hand l aust-45-deg, 1 ams, steel, 10-0	2.11/1.77-in 60, 75, and blended into 2mm radius deg Beehive
Valves: Angles used in v	/alve job: 82-de 75-deg., exha Comp Ca	Manley SS Intake-45, g, 82 is hand l aust-45-deg, 1 ams, steel, 10-0	2.11/1.77-in 60, 75, and blended into 2mm radius deg Beehive
Valves: Angles used in v Retainers: Valve guides: Valve guides: Valve seals: Rocker studs:. Rocker arms: Pushrods:	valve job: 82-de 75-deg., exh Comp Camp Ca Comp Cams	Manley SS Intake-45, g, 82 is hand I sust-45-deg, 1 ms, steel, 10-c mp Cams 10-d K-line I aluminum full Manley ³	2.11/1.77-in 60, 75, and olended into 2mm radius deg Beehive egee, 11/32-in bronze liner Steel/Viton ARP 1/16-in roller, 1.65:1 /9x8.900-in
Valves: Angles used in v Retainers: Valve guides: Valve guides: Valve seals: Rocker studs:. Rocker arms: Pushrods:	valve job: 82-de 75-deg., exh Comp Camp Ca Comp Cams	Manley SS Intake-45, g, 82 is hand I sust-45-deg, 1 ms, steel, 10-c mp Cams 10-d K-line I aluminum full Manley ³	2.11/1.77-in 60, 75, and olended into 2mm radius deg Beehive egee, 11/32-in bronze liner Steel/Viton ARP 1/16-in roller, 1.65:1 /9x8.900-in
Valves: Angles used in v Retainers: Valve guides: Valve guides: Valve seals: Rocker studs:. Rocker arms: Pushrods:	valve job: 82-de 75-deg., exh Comp Camp Ca Comp Cams	Manley SS Intake-45, g, 82 is hand I sust-45-deg, 1 ms, steel, 10-c mp Cams 10-d K-line I aluminum full Manley ³	2.11/1.77-in 60, 75, and olended into 2mm radius deg Beehive egee, 11/32-in bronze liner Steel/Viton ARP 1/16-in roller, 1.65:1 /9x8.900-in
Valves: Angles used in v Retainers: Keepers: Valve guides: Rocker studs: Rocker arms: Pushrods: CAM Brand: Com Duration at 0.00 Lift: Cobe separatior Installed Positio Lifters: Valvesprings:	valve job: 82-de 75-deg., exh Comp Camp Ca Comp Cams	Manley SS Intake-45, g, 82 is hand I sust-45-deg, 1 ms, steel, 10-c mp Cams 10-d K-line I aluminum full Manley ³	2.11/1.77-in 60, 75, and Jended Into 2mm radius leg Beehive egee, "/sz-in bronze liner Steel/Viton ARP 7/se-in roller, 1.65:1 /sx8.900-in z4/230-deg 52/0.561-in 106-deg 106-deg Cams roller ms Beehive
Valves: Angles used in v Retainers: Valve guides: Valve guides: Rocker studs: Rocker arms: Pushrods: CAM	valve job: 82-de 75-deg., exha Comp Ca Comp Cams Comp Cams p Cams Xtrer 50: 	Manley SS Intake-45, g 82 is hand I aust-45-deg 1 ims, steel, 10-c mp Cams 10-d K-line I aluminum full Manley 3 ne Energy hyd 22 	2.11/L77-in 60, 75, and blended into 2mm radius leg Beehive egee, "/sz-in bronze liner Steel/Viton ARP '/se-in raulic roller ta/230-deg 52/0.561-in 106-deg 106-deg Cams roller ms Beehive 137 lb/in
Valves: Angles used in v Retainers: Keepers: Valve guides: Valve seals: Rocker atuds: Pushrods: CAM Brand:Com Duration at 0.00 Lift: Centerline: Lobe separatior Installed Positio Lifters: Valvesprings: Seat Pressure: Open Pressure: Open Pressure: ImpuCtion Carb:	valve job: 82-de 75-deq., exha . Comp Ca Comp Cams p Cams Xtrer 50:	Manley SS Intake-45; (8 2 is hand 1 ust-45-deg, 1 ms, steel, 10-6 mp Cams 10-6 K-line 1 aluminum full Manley 3 ne Energy hyd 22 0.5 Comp Cams 6 Holley 4150 H	2.11/1.77-in 60, 75, and blended into 2mm radius leg Beehive egee, "/s2-in prorze liner Steel/Viton ARP */se-in raulic roller ta/230-deg 52/0.561-in 106-deg 106-deg 137 lb/in 37 lb/in 37 lb/in 390 lb/in ouble-roller
Valves: Angles used in v Retainers: Keepers: Valve guides: Rocker atuds: Pushrods: Pushrods: Pushrods: CAM Brand:Com Duration at 0.02 Lift: Centerline: Cobe separatior Installed Positio Lifters: Valvesprings: Seat Pressure: Jopen Pressure: Timing Chain: INDUCTION Carb: Intake Manifold:	valve job: 82-de 75-deq., exha . Comp Ca Comp Cams p Cams Xtrer 50:	Manley SS Intake-45; (8 2 is hand 1 ust-45-deg, 1 ms, steel, 10-6 mp Cams 10-6 K-line 1 aluminum full Manley 3 ne Energy hyd 22 0.5 Comp Cams 6 Holley 4150 H	2.11/1.77-in 60, 75, and blended into 2mm radius leg Beehive egee, "/s2-in prorze liner Steel/Viton ARP */se-in raulic roller ta/230-deg 52/0.561-in 106-deg 106-deg 137 lb/in 37 lb/in 37 lb/in 390 lb/in ouble-roller
Valves: Angles used in v Retainers: Keepers: Valve guides: Valve seals: Rocker atuds: Pushrods: CAM Brand:Com Duration at 0.00 Lift: Centerline: Lobe separatior Installed Positio Lifters: Valvesprings: Seat Pressure: Open Pressure: Open Pressure: ImpuCtion Carb:	valve job: 82-de 75-deg., exha Comp Ca Comp Cams p Cams Xtren 50:	Manley SS Intake-45, g 82 is hand I ust-45-deg, 1 mp, Cams 10-d K-line I Manley ³ ne Energy hyd Comp Ca Comp Cams d Holley 4150 H mechanical Edelbro	2.11/1.77-in 60, 75, and blended into 2mm radius leg Beehive egee, "/sz-in bronze liner Steel/Viton ARP 7/se-in rooller, 1.65:11 /*x8.900-in raulic roller 24/230-deg 52/0.561-in 106-deg Cams roller ms Beehive 137 lb/in 290 lb/in secondaries ck Torker II
Valves: Angles used in v Retainers: Keepers: Valve guides: Rocker arms: Pushrods: Pushrods: CAM Brand:Com Duration at 0.02 Lift: Centerline: Dobe separatior Installed Positio Lifters: Seat Pressure: Jopen Pressure: Timing Chain: INDUCTION Carb: Intake Manifold: IGNITION Distributor: Wires:	valve job: 82-de 75-deg., exha Comp Ca Comp Cams p Cams Xtren 50: angle: m. MSI	Manley SS Intake-45, Intake-45, g 82 is hand 1 ust-45-deg, 1 mms, steel, 10-c mp Cams 10-d K-line 1 aluminum full Manley 3 ne Energy hyd Comp Ca Comp Ca Comp Cams d Holley 4150 H mechanical Edelbro D Pro-Billet Re	2.11/1.77-in 60, 75, and blended into 2mm radius leg Beehive egee, "/az-in pronze liner Steel/Viton ARP 7/6-in roller, 1.65:1 /*x8.900-in raulic roller 24/230-deg 52/0.561-in 106-deg
Valves: Angles used in v Retainers: Keepers: Valve guides: Rocker arms: Pushrods: Pushrods: CAM Brand:Com Duration at 0.02 Lift: Centerline: Dobe separatior Installed Positio Lifters: Seat Pressure: Jopen Pressure: Timing Chain: INDUCTION Carb: Intake Manifold: IGNITION Distributor: Wires:	valve job: 82-de 75-deg., exha Comp Ca Comp Cams p Cams Xtren 50: angle: m. MSI	Manley SS Intake-45, Intake-45, g 82 is hand 1 ust-45-deg, 1 mms, steel, 10-c mp Cams 10-d K-line 1 aluminum full Manley 3 ne Energy hyd Comp Ca Comp Ca Comp Cams d Holley 4150 H mechanical Edelbro D Pro-Billet Re	2.11/1.77-in 60, 75, and blended into 2mm radius leg Beehive egee, "/az-in pronze liner Steel/Viton ARP 7/6-in roller, 1.65:1 /*x8.900-in raulic roller 24/230-deg 52/0.561-in 106-deg
Valves: Angles used in v Retainers: Keepers: Valve guides: Valve seals: Rocker arms: Pushrods: Pushrods: CAM Brand: Centerline: Centerline: Lobe separatior Installed Positic Lift: Seat Pressure: Open Pressure: Open Pressure: Timing Chain: Intake Manifold: Intake Manifold: IGNITION Distributor: Wires:	valve job: 82-de 75-deg., exha Comp Ca Comp Cams p Cams Xtrer 50: angle: m: MSI	Manley SS Intake-45, 82 is hand 1 ust-45-deg, 1 ms, steel, 10-c mp Cams 10-d K-line 1 dluminum full Manley ³ ne Energy hyd 22 0.5 . 0.5 . 0.5 . Comp Ca Comp Ca Holley 4150 H mechanical . Edelbro	2.11/1.77-in 60, 75, and blended into 2mm radius fag Beehive egee. "/sz:in bronze liner Steel/Viton ARP 7/se-in roller, 1.65:1 /sx8.900-in raulic roller raulic roller ta/230-deg 52/0.561-in 106-deg 2106-deg 106-deg 106-deg 106-deg 106-deg 106-deg 106-deg 106-deg 106-deg 106-deg 106-deg 106-deg 106-deg 106-deg 106-deg 106-deg 106-deg 137 lb/in ouble-roller lP 750-cfm, secondaries .ck Torker II eady-to-Run MSD 8.5mm Hooker

requirement of the Pontiac.

Though you cannot change the weather, you can keep the combustion chambers and pistons free of carbon deposits, the engine in good mechanical condition, and the cooling system working properly. Thus, our test will be valid for the majority of driving and operating scenarios that a well-maintained Pontiac may see.

In extremely hot weather, the engine's desire for octane may in theory increase. So if you live in a climate that has huge swings in temperature and is normally around 100 degrees F in the summer, you may need to alter the fuel you use during that time of year. But for the majority of the country, that is not the case. A good rule is that as ambient temperature increases, so does octane demand; as altitude decreases, so does octane demand. A cold, high place would require the least amount of octane in any engine to ward off abnormal combustion.

Important terms are octane tolerance and octane creep.

Octane tolerance is the minimum amount of octane required to support normal combustion. It's usually defined by an SAE standard test protocol. Since the protocol varies, the best thing for the enthusiast to do is to use the driving conditions their Pontiac experiences as the threshold for octane tolerance. There is no use worrying about conditions the car may never see. The facts should be based on your real world and not some engineering standard.

Octane creep defines the increase in octane that is required as the engine builds carbon deposits. For example, a fresh or new engine in any car may only require 87-octane to support normal combustion, but as mileage accumulates along with carbon deposits, the octane needs to be ramped up or abnormal combustion will occur. There are all different theories on the rate of creep. In the author's opinion, there are too many variables to define an actual mileage when creep will increase the octane demand. Some are the engine design, fuel used, driving style, service intervals, and operating conditions. That brings me back to proper maintenance and care. A proper

tune and use of fuel, along with additives that not only limit carbon buildup but remove it, will keep creep at bay over the life of the vehicle. A driving style that minimizes engine idling and short-cycle trips goes a long way to hinder creep.

Spark knock zone is a phrase that has nothing to do with the fuel, but will impact the octane. This has more to do with skewing and variations in the ignition timing caused by sloppy components that alter the ionization event on each bore and are not linear in the amount of lead in relation to engine rpm. A poorly made or worn distributor bushing, or excessive timing chain slop or wear, are the key contributors to altering the spark knock zone. Often an engine is tuned to eliminate audible ping or detonation on only one or two cylinders. This is due to sloppy and inconsistent ignition events that scatter the timing a few degrees in each direction. For this reason, it's best to confirm the operation of the distributor at higher rpm and not just at idle or off idle.

Another caveat is that we are only testing under full throttle and maximum power. The octane of modern gasoline is the average of the Motor Octane Number (MON) and Research Octane Number (RON) values. This average is identified as the AKI for anti-knock index. The RON is more critical for part-throttle operation under lower inlet temperature, while the MON better represents full-throttle octane tolerance and hotter charge air. The AKI was established since a vehicle can and will be operated under many different conditions and thus, needs to perform well in all of them.

THE RESULTS

We left the engine on the dyno from our baseline testing covered in the August 2012 issue. *HPP* came back to RaceKrafters the next morning to perform the octane test with the Rockett Brand fuel. This meant that nothing was disturbed and the weather conditions were almost exactly the same or as close as earthly possible. The baseline was with the local sourced unknown brand 92-octane fuel, and the results were thor-

Fuel	Octane	Specific Gravity	Oxygen Content By Weight	Ethanol Content By Volume
Local sourced	92	0.748	N/A	N/A
Rockett Brand	88	0.727	3.9%	10.5%
Rockett Brand	94	0.713	4%	10.8%
Rockett Brand	100	0.744	2.7%	None

oughly covered in the last issue. Next we would test the regular grade 88-octane Rockett Brand Racing Fuel and the company's 94 and 100 octane blends back-to-back on the same morning.

The weight (specific gravity) of each fuel was different:

The variation in specific gravity required minor jet changes to optimize each fuel and are noted in the dyno charts.

The ignition advance was not a function of abnormal combustion in our test engine since none was present. It was altered to optimize the power and did not vary as much as you would have thought.

This is total timing in under 4,000 rpm for each fuel:

Local sourced 92 octane 32 degrees Rockett Brand 88 octane 32 degrees Rockett Brand 94 octane 32 degrees Rockett Brand 100 octane 34 degrees As you can see, the Pontiac did not need any significant alteration to the ignition curve even when the octane varied by 12 points.


What was even more impressive was the average power and torque for the entire test run from 3,300 rpm to 5,300 rpm.

AVERAGE POWER			
Fuel and Octane	HP	TQ	
Local Sourced 92	435.57	534.53	
Rockett Brand 88	434.63	533.32	
Rockett Brand 94	436.89	536.19	
Rockett Brand 100	437.66	536.71	

The difference in average power and torque from the 88-octane fuel to the 100-octane was only 3.03 and 3.39, respectively.

As was covered thoroughly in the Sept. '11 article, the octane of the gasoline is only one part of the story. The energy content in Btu, the chemical composition, and most important the burn speed, all impact how the engine performs. As the testing proved, the Mule was benign to the fuel fed to it and proved many wrong about Pontiac engines and octane tolerance, the author being one of them (see sidebar).

What our testing has proven is that if a Pontiac engine is built properly with the correct combination of parts, excellent power can be made with regular grade gasoline. Once octane creep takes hold, then these results would most definitely change. The trick is not to let



Craig checks the timing after an adjustment.

EATING CROW



The carburetor was apart more times than we could count dialing-in each gasoline.

Within the Pontiac community there are enthusiasts who adore Ponchos but are also very familiar with other makes of engines, and I am one of them. I make no effort to hide that I am an engine guy above all else.

Over the years, the Pontiac cylinder head design and combustion chamber have often become a target of ridicule by many engine people. It does not take long for the conversation to drift toward the chamber shape, port design, and spark plug location in relation to the bore center. The truth is that by modern standards the Pontiac cylinder head design is outdated. The problem being the human element is skewing this opinion.

It is not fair to compare a 35-year-old Pontiac head design to a 2012 design, such as the latest LS series engine. Technology has advanced greatly since the Pontiac cylinder head was designed. But if you look at competing brands from the same era, the Pontiac cylinder head is seen in a different light. The Mule engine build has shown that to me with clarity. Let me explain. I never doubted the Mule's ability to make power, but I was cynical about

the thermal efficiency, fuel consumption, and the octane tolerance.

Any engine with a 4.185 inch bore and an O.E. cast-iron cylinder head that can make just shy of 500 horsepower on 88 octane fuel with only 32-degrees of ignition lead and a BSFC of around 0.38 needs to be applauded.

A good qualifier of any engine is the amount of ignition lead required to produce peak torque. The slower the combustion chamber burn rate, the more lead is required. Granted, a modern LS engine would make the same power with 20 degrees of advance. A 1975 (the year of our engine) Chevy, Ford, or Mopar would need about 8 to 10 degrees more timing to make like power if it even reached that level. Likewise with only 9.1:1 compression ratio, I thought the BSFC would be around 0.43.

I have always loved and respected Pontiac engines but did my fair share of doubting the cylinder head. The Mule has changed that for me. I hope that you too can look beyond the power numbers and with pride know that a Tin Indian is a force to be reckoned with. I am enjoying my meal of crow and could not be happier to be wrong.—*Ray T. Bohacz*

TECH TYPE TECH SECTHEAD2



With every fuel, Craig ran a loop of jet and timing to determine what the Pontiac liked. The dyno sheet was the indicator of the final tune.

the carbon build-up and your engine should be fine.

Other things to consider are during our dyno testing the engine only expe-

rienced peak power for around eight seconds. Driving a Pontiac is certainly different than that, but also it is not making anywhere near peak power. It is the author's opinion that a properly tuned 9:1 Pontiac of substantial power can be very happy on regular grade fuel for most if not all driving conditions. In this day and age of \$4/gallon fuel, that little difference can help go a long way. How great is it to be able to brag that your engine can run on regular and still make just shy of 500 hp? That's why we love Pontiacs! [122]

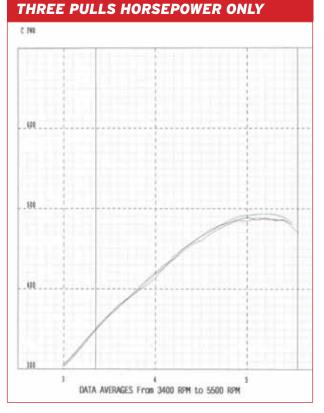
SOURCES

ROCKETT BRAND RACING FUEL (800) 345-0076 www.rockettbrand.com

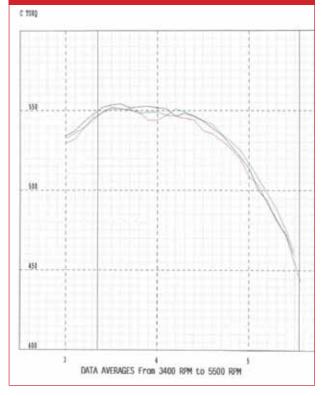
RACEKRAFTERS AUTOMOTIVE MACHINE (717) 399-8780 www.racekrafters.com

SUMMIT RACING EQUIPMENT (800) 230-3030 www.summitracing.com

BUTLER PERFORMANCE (866) 762-7527 www.butlerperformance.com



THREE PULLS TORQUE ONLY



The red plot shows the best pull with the 88-octane fuel (551 lb-ft tq, 488.6 hp), the blue with the 94 (554.2 lb-ft, 488.3 hp) and the green with the 100 (550.8 lb-ft tq, 493.0 hp).